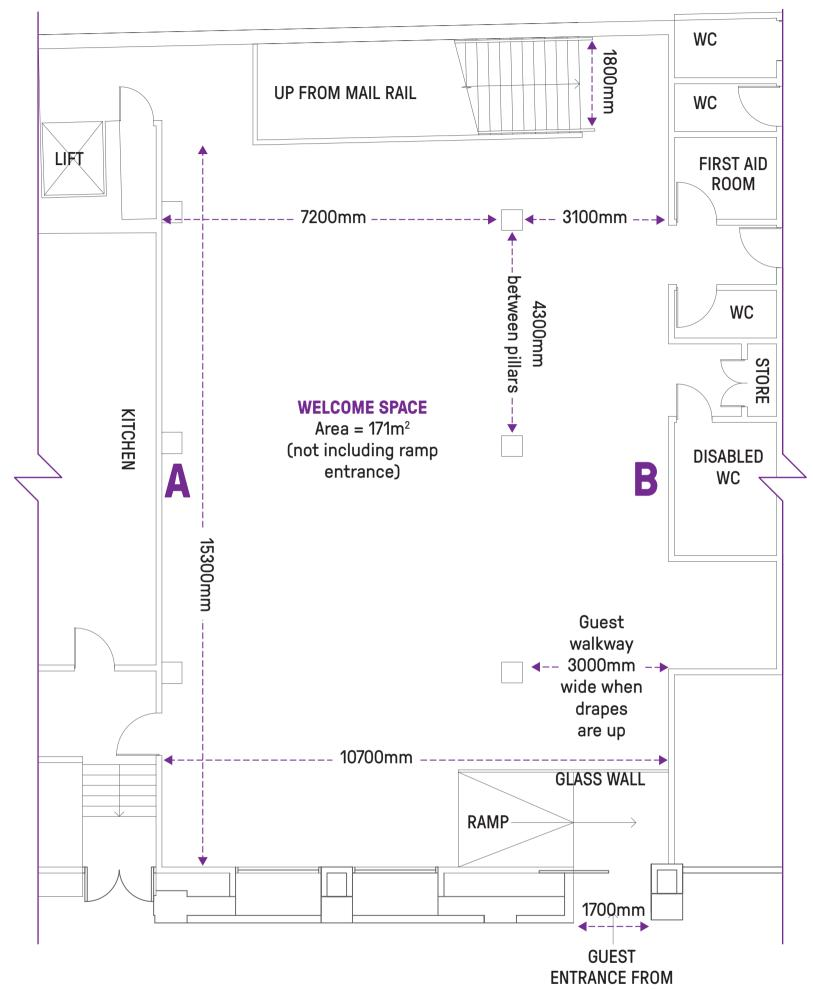
## **Mail Rail Ground Floor**





PHOENIX PLACE

#### **NOTES**

#### **SLOPING CEILING:**

#### **SIDE A**

Height to ceiling approx 2890mm. Height to underside of beam approx 2300mm.

## SIDE B

Height to ceiling approx 3500mm. Height to underside of beam approx 2600mm.

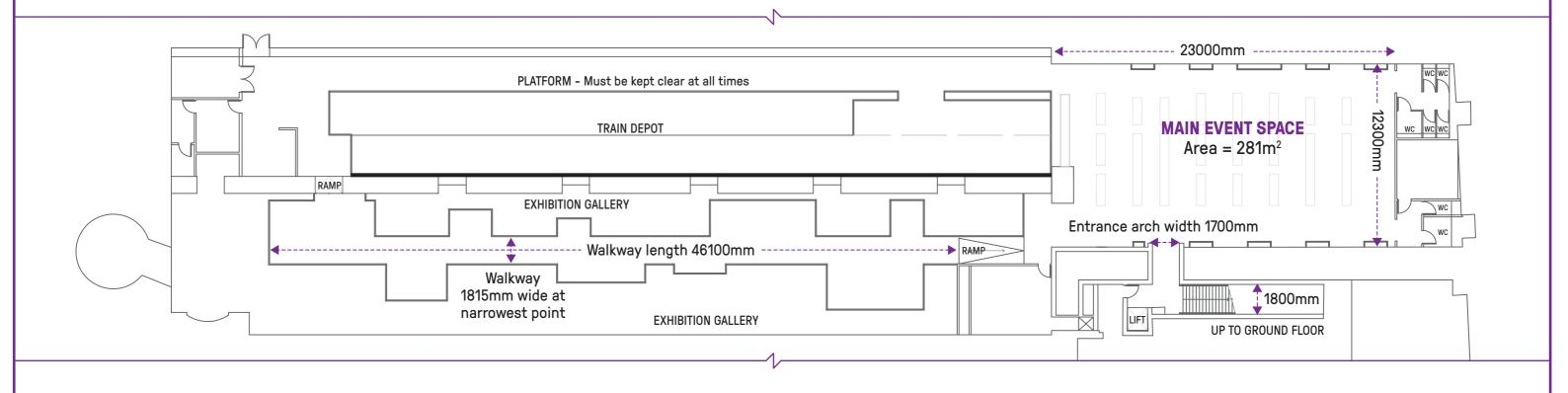
## **CAPACITY:** Standing reception 75-100

## Scale 1:100 @ A3

Please note all dimensions noted above are an approximation. All dimensions should be confirmed on site.

# Mail Rail Lower Ground Floor

Main event space, gallery & train depot



Please note all dimensions noted above are an approximation. All dimensions should be confirmed on site.

#### MAIN EVENT SPACE CAPACITY

Theatre style/music event:	200
Standing reception:	275
Seated dinner only:	150
Seated dinner with stage:	120
Seated dinner with stage and dancing:	100

### <u>NOTES</u>

Height to grid approx 3200mm. Height to top of ceiling arch approx 5300mm.

#### BANNERS

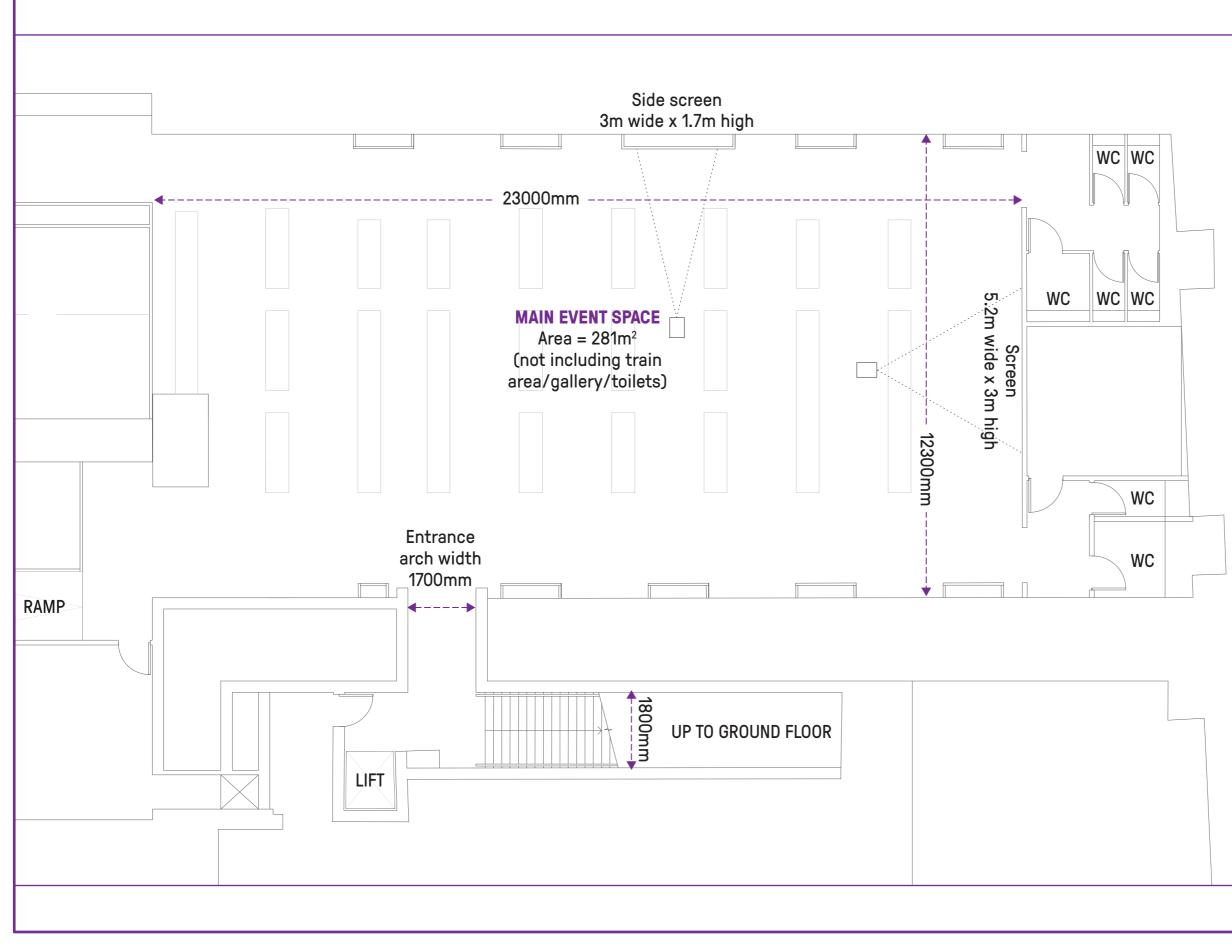
Height to top of banners from floor approx 2440mm. Start of banner from floor approx 192mm.

Scale 1:250 @ A3



# Mail Rail Lower Ground Floor

## Main event space





#### <u>NOTES</u>

Height to grid approx 3200mm. Height to top of ceiling arch approx 5300mm.

#### BANNERS

Height to top of banners from floor approx 2440mm. Start of banner from floor approx 192mm.

#### Scale 1:100 @ A3

Please note all dimensions shown are an approximation. All dimensions should be confirmed on site.

#### CAPACITY

Theatre style/music event: 200 Standing reception: 275 Seated dinner only: 150 Seated dinner with stage: 120 Seated dinner with stage and dancing: 100

